

# CRM Series Ø.315" (8mm) Watertight LED Indicator, IP66 and Vandal Resistant



Robust rear mounted LED metal indicator with optional resistor, internally potted-suitable for high vibration and outdoor applications















# **Applications**

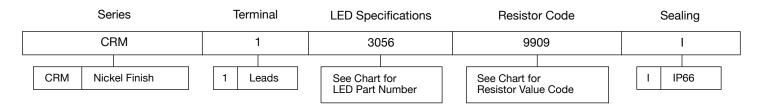
- · Status Indication
- Signaling
- · Remote Power Indication
- · Maritime, Oil and Gas Industry
- · Automation and Control
- · Maintenance and Warning Indication
- Safety and Emergency
- · Main Power Indication
- · Aircraft/Military Instrumentation

# **Key Features**

- For mounting hole diameter: .315" ± .002" (8.00 ± 0.05 mm) D-shaped and round hole
- Panel thickness: .118" ± .006" (3.00 ± 0.15mm)
- Rugged watertight construction, sealed to IP66
- · Prominent 5mm (T-1 3/4) LED indicator for increased visibility
- · Internally potted-suitable for high vibration applications
- · Designed for extreme, harsh and outdoor environments
- IP66 sealed rear mounted LED indicator
- Available in operating voltage of 2V to 60V, 120VAC, and 240VAC
- Optional internal resistor for 5V-60VDC and 5V-240VAC
- Offered with 6" 24 AWG UL1061 wire leads, red (anode) and black (cathode)
- Mil Spec MIL-W22759/33 wire (Optional-Contact VCC)
- · 303 Stainless steel housing material with a nickel-plated metal housing finish
- · Available in six single colors: red, yellow, green, orange, blue, and white
- Available in red/green bi-color
- Viewing angle: 15°-60° (dependent on model)
- · Mounting hardware provided: hex nut, spacer, and gasket
- Thread size: M6\*0.75mm
- Mounting torque: 20 ± 2 in-lb ( 2.26 ± 0.23 N-mm )
- · For custom black matte finish, cable length, connectors or colors contact VCC
- RoHS and REACH Compliant



# **Ordering Data**





Example:

CRM-1-3056-9909-I

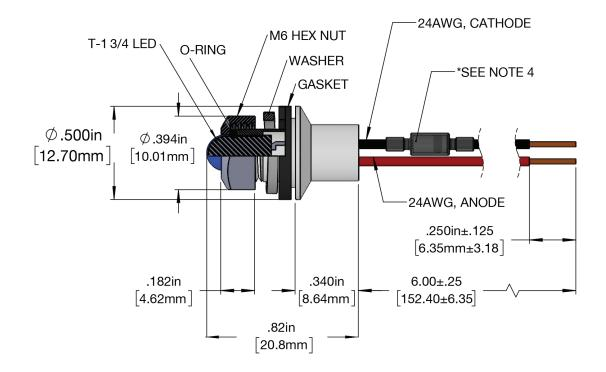
CRM Nickel Finish, Wire Leads, Red LED 12 Volt, IP66

ED Sp	ecifica	tion Ch	art	Electrical	and Optic	al Characteristic	es (TA = 25°C)	Resistor	Chart	Operating Spe	cification	
LED Part Numbers	Color	Luminous Intensity (n Typ. @ IF (r	ncd) nA)	VF Typ. @ IF (m	A)	Viewing Angle (2θ <sup>1/2</sup> )	Peak Wavelength (nm)	Resistor Value Code	Voltage	Current (mA)	Resistor Value (Ohms) Green,Yellow Red, Bicolor LED	Resistor Value (Ohms) Blue, White LED
SINGLE C	OLOR (N	ot Available fo	r AC Vol	tages)				0000	2	20	None	Not Available
3056	Red	400.0	20	1.9	20	30°	660	9907	5	20	150	
3055	Yellow	400.0	20	2.0	20	30°	590	9922	5	20		65
3054	Green	300.0	20	3.2	20	30°	520	9908	12	20	511	
3060	Orange	600.0	20	2.1	20	30°	610	9909	12	20		357
3057	Blue	640.0	20	3.3	20	20°	468	9910	24	20	1100	
3061	White	27000.0	20	3.2	20	15°	N/A	9911	24	20		953
BI-COLOR (Not Available for AC Voltages)				9912	48	9	4870					
	Red	697.0	20	1.95	20		650	9913	48	9		4530
0909	Green	198.0	20	2.1	20	- 60°	574	9914	60	7	8250	
								9915	60	7		7500
II-POLAR	(Only Avai	lable for AC V	oltages)				ı	0120	120VAC	7	16500	Contact VCC
0001	Red	148.0	20	1.85	20	60°	660	0240	240VAC	3.5	66400	Contact VCC
0002	Yellow	130.0	20	1.9	20	60°	590	Note: Bi-Color and Single Color are not available in AC voltages				

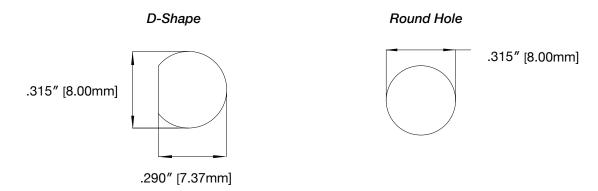
0001	Red	148.0	20	1.85	20	60°	660
0002	Yellow	130.0	20	1.9	20	60°	590
0003	Green	50.0	20	2.1	20	60°	574

#### **Product Dimensions**

#### **CRM Series**



#### **Recommended Mounting Hole**



#### Notes:

- 1. All dimensions are in inches [millimeters]
- 2. Tolerance is  $\pm$  0.002 [0.05] unless otherwise noted.
- 3. The specifications, characteristics and technical data described in the datasheet are subject to change without prior notice.
- 4. \*AC version has an external diode with heat shrink tube on black wire except with bipolar leds

# **Product Specifications**

Materials				
Housing Material	303 Stainless steel			
Housing Finish	Nickel-plated			
Wire Leads	24 AWG, 6" length, red anode, black cathode			
Washer	Stainless steel			
Gasket	Buna			
Hex Nut	303 Stainless steel			

Electrical Specifications				
Operating Voltage	Refer to table			
Operating Current	Refer to table			

Installation Specifications				
Mounting Hole	.315" $\pm$ .002" (8.00 $\pm$ 0.05 mm) D-shaped and round hole			
Panel Thickness (max.)	.118" ± .006" ( 3.00 ± 0.15mm )			
Wire Leads	24 AWG UL1061 6.0" (152.4mm) red (anode) and black (cathode), leads stripped .250" (6.35mm)			
Wire Leads AC Version	Black (hot) White (neutral) with external diode on black wire			
Mounting Torque	20 ± 2 in-lb (2.26 ± 0.23 N-mm)			

Temperature Specifications				
Operating	-40°C to +85°C			
Temperature	-40°F to +185°F			
Storage	-40°C to +85°C			
Temperature	-40°F to +185°F			

### **Custom Connector**

VCC can add crimped connections to your panel mount indicators (PMIs) and combine two final steps into one seamless transaction. We offer a range of connector options, including:





2 Position Connector



Wire-to-Wire Crimp Housing



Crimp Housing Connector



Micro-Fit Connector
- Dual Row



Micro Rectangular Power Connector

# Compliances and Approvals





