

# VAOL-S4RP4 0402 SMD Package Size Red LED with Water Clear Lens



Status indicator

VAOL-S4 Series is a SMD LED with high intensity light output and a clear non-diffused lens

#### **Application**

- Appliance
- Backlight & indicator
- Membrane switches
- Healthcare applications
- Wearable and portable devices
- Home and smart appliance

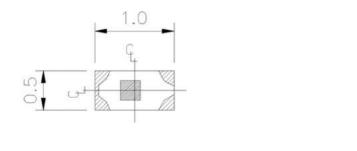
### Key features

- Standard 0402 SMD package
- Emitting color: Red
- Fit automatic placement equipment
- Fit Compatible with infrared and vapor phase reflow solder process
- Pb-free
- · For higher packing density
- For minature applications
- · Water clear lens
- Chip material: Aluminium gallium indium phosphide (AlGalnP)
- RoHS compliant

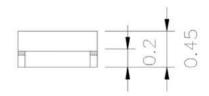
Contact your Authorized VCC Distributor or local Sales Representative for more information or samples.



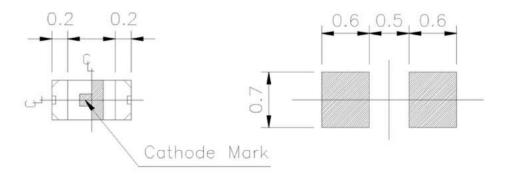
### **Product Dimensions**







For Reflow Soldering



**Note:** The tolerance unless mentioned is  $\pm$  0.1mm, Unit=mm

# **Product Specifications**

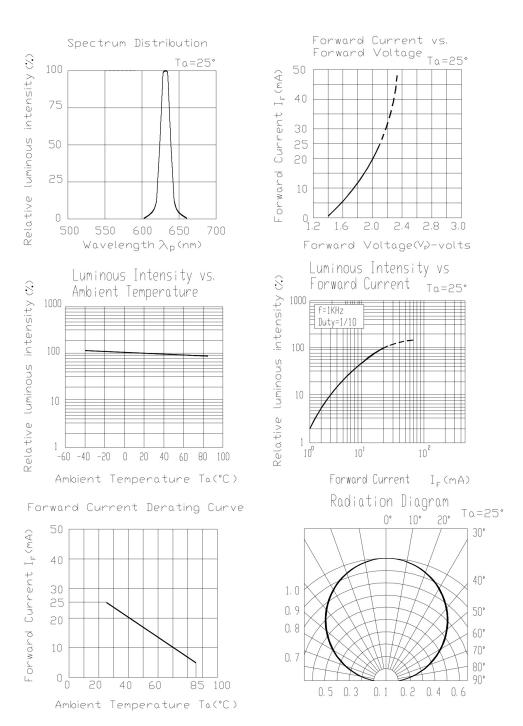
## Absolute Maximum Ratings (Ta=25°C)

Parameter	Symbol	Rating	Unit	
Reverse Voltage	$V_R$	5	V	
Forward Current	IF	25	mA	
Operating Temperature	Topr	<b>-40</b> ∼ +85	°C	
Storage Temperature	Tstg	-40 ~ +90	$^{\circ}$ C	
Soldering Temperature	Tsol	260 (for 5 second)	°C	
Electrostatic Discharge (HBM)	ESD	2000	V	
Power Dissipation	Pd	60	mW	
Peak Forward Current (Duty 1/10 @1KHz)	IFP	60	mA	
Soldering Temperature	Tsol	Reflow Soldering: 260 Hand Soldering: 350		

# Electro-Optical Characteristics (Ta=25°C)

Parameter	Symbol	Chip Rank	Min.	Тур.	Max.	Unit	Condition
Luminous Intensity	Iv	A2	15	36		mcd	
		A3	25	40			
		A4	36	50			
		A5	48	70			
		A6	58	89			
Viewing Angle $\theta$	2 1/2			120		deg	I <sub>F</sub> =20mA
Peak Wavelength	λр			632		nm	
Dominant Wavelength	λd			624		nm	
Spectrum Radiation Bandwidth	Δλ			20		nm	
Forward Voltage	VF		1.7	2.0	2.4	V	
Reverse Current	Ir				10	$\mu$ A	V <sub>R</sub> =5V

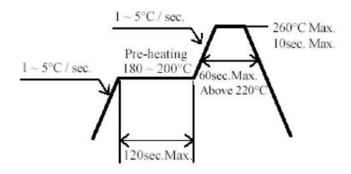
#### **Typical Electro-Optical Characteristics Curves**



#### Recommended Reflow Soldering Profile

#### **Soldering Condition**

1.Pb-free solder temperature profile

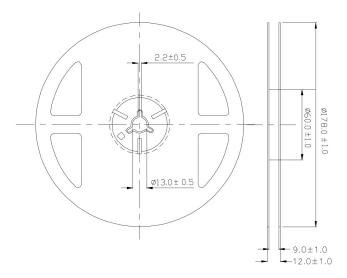


- 2.Reflow soldering should not be done more than two times.
- 3 When soldering, do not put stress on the LEDs during heating.
- 4 After soldering, do not warp the circuit board.

#### Soldering Iron

Each terminal is to go to the tip of soldering iron temperature less than 350°C for 3 seconds within once in less than the soldering iron capacity 25W. Leave two seconds and more intervals, and do soldering of each terminal. Be careful because the damage of the product is often started at the time of the hand solder.

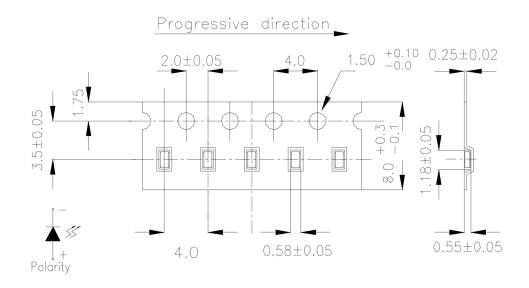
## Tape and Reel Dimensions



**Note:** The tolerance unless mentioned is  $\pm$  0.1mm, Unit=mm

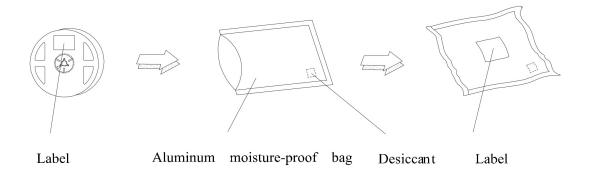


#### Carrier Tape Dimensions: Loaded quantity 3000 PCS per reel



**Note:** The tolerance unless mentioned is  $\pm$  0.1mm, Unit=mm

#### **Moisture Resistant Packaging**



## Compliances and Approvals



01/20