

UV LED LAMP

VAOL-5EUV0T4

Feature

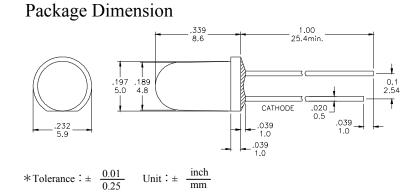
- Low Power Consumption
- I.C. compatible

Applications

- Disinfection and Sterilization
- Adhesive Curing
- Leak Detection
- Authentication

Description

- These LEDs are Based on InGaN Material Technology
- Emitted color: Purple (UV)
- Water Transparent Lens
- LED junction temperature: 80°C



A CAUTION : EMITS ULTRAVIOLET RADIATION!!!



This UV (ultraviolet) LED during operation radiates intense UV light.
 Or Not lack directly into the UV light during operation of device. This can be harmful to the human body especie
to the eyes and skin, even for brite period due to the intense UV light.
 If viewing the UV light is necessary, please use UV filtered glasses to avoid damage by the UV light.
 If the UV LED in your product might be viewed directly, please affix a caution label to your product to that effect.
 Avoid direct even ad skin exegore to the UV light.

Keep reach out of children.

Absolute Maximum Ratings at Ta=25°C

Symbol	Parameter	Max.	Unit		
PD	Power Dissipation	120	mW		
VR	Reverse Voltage	5	V		
IAF	Average Forward Current	30	mA		
IPF	Peak Forward Current (Duty=0.1, 1kHz)	100	mA		
	Derating Linear Form 25°C	0.4	mA/°C		
Topr	Operating Temperature Range	-20 to + 80	°C		
Tstg	Storage Temperature Range	-20 to + 100	°C		
Lead Soldering Temperature [1.6mm (0.063inch) From Body] 260°C For 5 Seconds.					

Electrical / Optical Characteristics and Curves at Ta=25°C

Symbol	Parameter	Test Condition	Min.	Тур.	Max.	Unit
VF	Forward Voltage	IF = 20 mA	2.8	3.0	3.6	V
IR	Reverse Current	VR = 5 V			50	μΑ
Δθ	Half Intensity Angle	IF = 20 mA	10	15	20	Deg.
IV	Luminous Intensity	IF = 20 mA		200		mcd.
λp	Peak Wavelength	IF = 20 mA	400	405		nm







Symbol	Iv		VF		λp				
Parameter	Luminous Intensity		Forward Voltage		Peak Wavelength				
Condition	IF=20mA		IF=20mA		IF=20mA				
Unit		mcd	V		nm				
	Grade	Range	Grade	Range	Grade	Range			
	BIN10	125~175	P0	2.8~3.0	U6	400~405			
	BIN11	175~245	P1	3.0~3.2	U7	405~410			
Binning			P2	3.2~3.4					
			Р3	3.4~3.6					

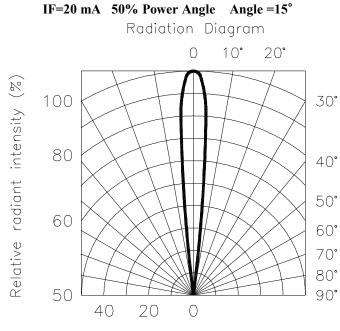
Electrical Characteristics at Ta=25°C

lighting:theway

Intensity: Tolerance of minimum and maximum = $\pm 15\%$ Vf: Tolerance of minimum and maximum = $\pm 0.05v$ NOTE:

1. Static electricity and surge damages the LED. It is recommend to use a anti-static wrist band or anti-electrostatic glove when handing the LEDs. All devices, equipment and machinery must be properly grounded.

Radiation Diagram



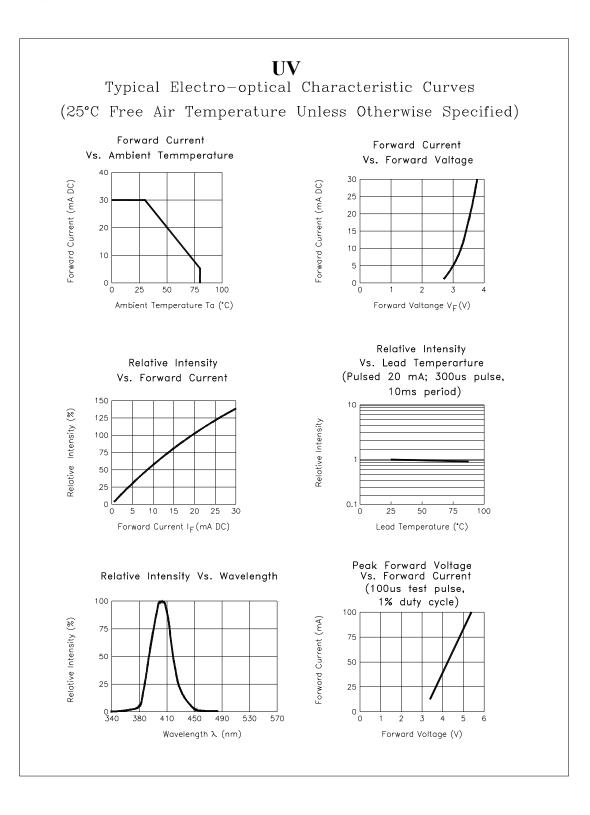
Angular displacement –0

199 bosstick blvd, ste 101 san marcos, ca 92069 phone 760.560.1300 fax 760.560.1301



OPTOELECTRONICS





199 bosstick blvd, ste 101 san marcos, ca 92069 phone 760.560.1300 fax 760.560.1301





Care and