

# VAOL-3GWY4 3mm (T-1) Thru-hole LED Superbright LED Lamp

VAOL3 Series consists of T-1 (3mm) thru-hole LEDs with high intensity light output

## Application

LED Bulb

- Commercial Outdoor Sign Board
- Front Panel IndicatorElectrical Panels

- Dot-Matrix Module
- Appliances

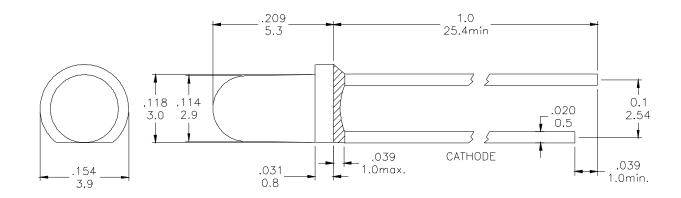
## **Key Features**

- Low power consumption
- · High intensity LEDs are based on InGaN/sapphire material technology
- · Emitted color: white
- Water transparent lens
- · Available with clear and diffused lens, flanged and flangeless, multiple viewing angles
- · Conflict mineral free
- Typical lifetime hours for LEDs is 50,000 hours
- Compliant with RoHS and REACH requirements





All dimensions in inches/mm



\*Tolerance: 0.01 0.25

# **Product Specifications**

## Absolute Maximum Ratings at Ta= 25°C

Symbol	Parameter	Мах	Unit				
PD	Power Dissipation	120	mW				
VR	Reverse Voltage	5	V				
IAF	Average Forward Current	30	mA				
IPF	Peak Forward Current (Duty=0.1, 1kHz)	100	mA				
-	Derating Linear Form 25°C	0.4	mA/°C				
Topr	Operating Temperature Range	-40 to +80	°C				
Tstg	Storage Temperature Range	-40 to +100	°C				
Lead Soldering Temperature [1.6mm ( 0.063inch) From Body] 260°C For 5 Seconds.							



## **Product Specifications**

## Electrical / Optical Characteristics and Curves at Ta= 25°C

Symbol	Parameter	Test Condition	Min	Тур.	Max	Unit
VF	Forward Voltage	IF=20mA		3.5	4.0	V
				3.5	_	•
IR	Reverse Current	VR=5V			50	μΑ
Δθ	Half Intensity Angle	IF= 20mA		30		Deg
IV	Luminous Intensity	IF= 20mA		3500		mcd.
Х	Chromaticity	IF= 20mA		0.24		
Y	Coordination	IF= 20mA		0.25		

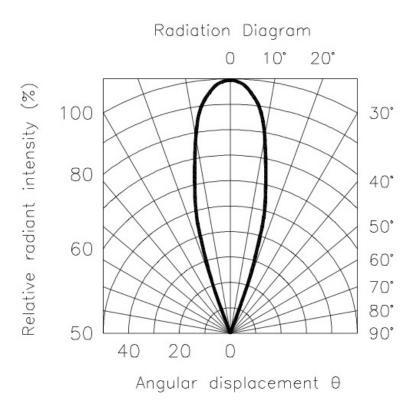
Intensity: Tolerance of minimum and maximum =  $\pm 15\%$  Vf: Tolerance of minimum and maximum =  $\pm 0.05v$ 

#### Note:

 Static electricity and surge damages the LED. It is recommend to use a anti-static wrist band or anti-electrostatic glove when handing the LEDs. All devices, equipment and machinery must be properly grounded.
Specific binning requirements- please contact our home office

### **Radiation Diagram**

IF=20 mA 50% Power Angle Angle =30°





# **Product Specifications**

#### Electrical Characteristics at (Ta=25°C)

Symbol	lv		V <sub>F</sub>		λD	
Parameter	Luminous Intensity		Forward Voltage		Dominant Wavelength	
Condition	IF=20mA		IF=20mA		IF=20mA	
Unit	mcd		V		nm	
	Grade	Range	Grade	Range	Grade	Range
	BIN18	1800~2500	P1	3.0~3.2	WA	Bluish White
	BIN19	2500~3500	P2	3.2~3.4	WB	Pure White
Binning	BIN20	3500~4500	P3	3.4~3.6	WC	White
			P4	3.6~3.8	WD	Yellowish White
			P5	3.8~4.0		

Intensity: Tolerance of minimum and maximum =  $\pm$  15% Vf: Tolerance of minimum and maximum =  $\pm$  0.05v

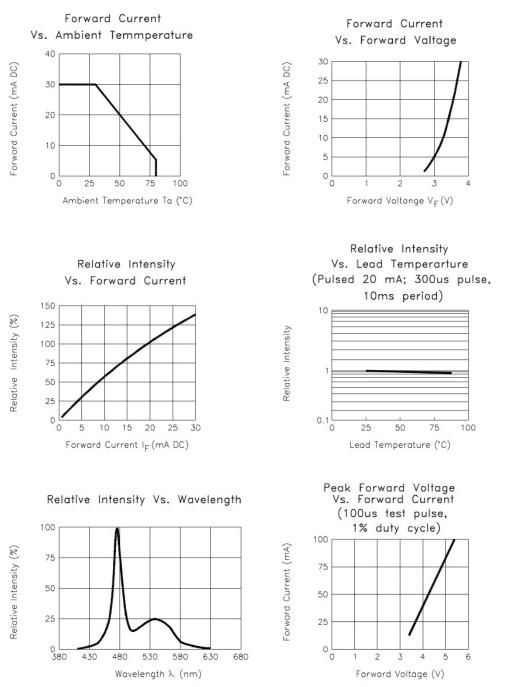
Note:

1. Static electricity and surge damages the LED. It is recommend to use a anti-static wrist band or anti-electrostatic glove when handing the LEDs. All devices, equipment and machinery must be properly grounded.

2. Specific binning requirements- please contact VCC



## White - Typical Electro-optical Characteristic Curves (25°C Free Air Temperature Unless Otherwise Specified)



# **Compliances and Approvals**

