

# L6 Series Ø.250" (6.35mm) Snap-in T-1 3/4 LED Panel Mount Indicator, IP66 Sealed



Rear mounting, friction fit no mounting hardware required, IP66 sealed suitable for outdoor applications















## **Applications**

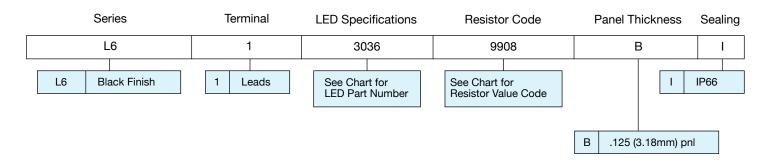
- Pilot Instrumentation
- Status Maintenance
- · Maintenance and Warning Indication
- Signaling
- · Remote Power Indication
- Main Power Indication

- Safety and Emergency
- · Aircraft/Military Instrumentation
- · Maritime, Oil and Gas Industry

## **Key Features**

- Mounting hole diameter: .250" ± .001" (6.35mm ± 0.03mm)
- · Panel thickness: .125" (3.18mm)
- · Rear mounting friction fit no mounting hardware required
- T-1 3/4 (5mm) LED panel mount indicator
- · Sealed against moisture and dust IP66
- · Optional internal resistor
- Offered with 22 AWG UL1061 6" (152.4mm) gray (anode) and black (cathode) lead stripped .250 (6.35mm) standard
- · Black butyrate plastic housing
- · Mil Spec MIL-W22759/33 wire and connector options
- · Available in six single colors: red, yellow, green, amber, blue, and white
- Viewing angle: 15°-30° (dependent on model)
- · For custom cable length, connectors, or single/bi-color LED contact VCC
- RoHS and REACH Compliant

## **Ordering Data**





Example:

L6-1-3036-9908-B-I

L6 Black Plastic Finish, Wire Leads, Red LED 12VDC, IP66

# **LED Specification Chart** Electrical and Optical Characteristics (TA = 25°C)

Re	sistor	Chart	Operating Specification
----	--------	-------	-------------------------

LED Part Numbers	Color	Luminous Intensity (mcd) Typ. @ IF (mA)	VF Typ. @ IF (mA)	Viewing Angle (2θ <sup>1/2</sup> )	Peak Wavelength (nm)	

#### SINGLE COLOR

3056	Red	400.0	20	1.9	20	30°	660
3055	Yellow	400.0	20	2.0	20	30°	590
3054	Green	1200.0	20	3.3	20	30°	515
3057	Blue	640.0	20	3.3	20	20°	468
3061	White	27000.0	20	3.2	20	15°	N/A

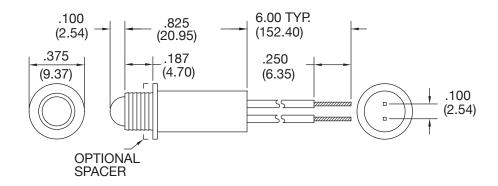
#### **SUPER ULTRA BRIGHT**

3036	Red	2800.0	20	1.85	20	20°	660
3047	Green	5490.0	20	3.2	20	20°	520
3048	Amber	1300.0	20	2.02	20	30°	592

Resistor Value Code	Voltage	Current (mA)	Resistor Value (Ohms) Green,Yellow Red, Bicolor LED	Resistor Value (Ohms) Blue , White LED
0000	2VDC	20	None	Not Available
9907	5VDC	20	150	
9922	5VDC	20		65
9908	12VDC	20	511	
9909	12VDC	20		357
9910	24VDC	20	1100	
9911	24VDC	20		953
9912	48VDC	9	4870	
9913	48VDC	9		4350
9914	60VDC	7	8250	
9915	60VDC	7		7500
9920	120VAC	8	6490	Contact VCC

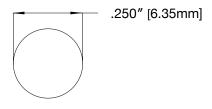
#### **Product Dimensions**

#### **L6 Series**



### **Recommended Mounting Hole**

## **Accessories (Order Separately)**





#### Notes:

- 1. All dimensions are in inches [millimeters]
- 2. Tolerance is  $\pm$  .001 [0.03] unless otherwise noted.
- 3. The specifications, characteristics and technical data described in the datasheet are subject to change without prior notice.

## **Product Specifications**

Materials		
Housing	Black butyrate housing	
Wire Leads	22 AWG, 6" length, gray anode, black cathode	

Electrical Specifications		
Operating Voltage	Refer to table	
Operating Current	Refer to table	

Installation Specifications			
Mounting Hole	.250" ± .001" (6.35mm ± 0.03mm)		
Panel Thickness (max.)	.125" (3.18mm)		
Wire Leads	22 AWG UL1061 6.0" (152.4mm) gray (anode) and black (cathode), leads stripped .250" (6.35mm)		

Temperature Specifications			
Operating	-40°C to +85°C		
Temperature	-40°F to +185°F		
Storage	-40°C to +85°C		
Temperature	-40°F to +185°F		

#### **Custom Connector**

VCC can add crimped connections to your panel mount indicators (PMIs) and combine two final steps into one seamless transaction. We offer a range of connector options, including:





2 Position Connector



Wire-to-Wire Crimp Housing



Crimp Housing Connector



Micro-Fit Connector
- Dual Row



Micro Rectangular Power Connector

## Compliances and Approvals





